

SERIES 1100 FIRE HOSE CABINETS

For Use with Class III 2 1/2" x 1 1/2" Hose Rack Assembly

FIRE HOSE CABINET fabricated of Galvannealed Steel, 20ga. recessed box (18 ga. surface mounted box) 20 ga. tubular steel door with 18ga. frame and a continuous steel hinge. Left hand hinge standard. All components are powder-coated with an electrostatically-applied, thermally-fused, recoatable white polyester finish. All glass door styles provided with clear tempered safety glass. Wall mounting and size of cabinet as selected by model number.

MODEL SELECTION

- 1102 Recessed
- 1104 Recessed
- 1106 Recessed
- 1112 Trimless
- 1114 Trimless
- 1116 Trimless
- 1122 Semi-Recessed
- 1124 Semi-Recessed
- 1126 Semi-Recessed
- 1152 Surface
- 1154 Surface
- 1156 Surface

DOOR STYLES (Select One)

- □ -A Full Glass, w/ Tempered Safety Glass
- □ -B Break-Glass, w/lock & Break Rite® Handle
- Duo-Panel w/ Tempered Safety Glass
- -DV Duo-Vertical Panel w/ Tempered Safety Glass
- -DVL Duo-Vertical Panel w/ Lock, TSG & Break Rite® Handle.
- □ -E Tempered Safety Glass (25 sq. in.) w/ Break Rite® Handle
- -F Flush Solid Metal
- -FS Flush Solid Metal w/ lock
- -J Insert Panel
- (Specify) Optional inserts for glass-style doors
 - -5 Full Filmed Wire Glass
 - ☐ -6 1/8" Clear Acrylic



MODEL 1104-A (Shown)

PRODUCT OPTIONS

DOOR AND FRAME MATERIAL:

🗖 -AL	ALUMINUM: Clear Anodized Finish								
	Optional Duranodic Finish								
	🗋 Light 🔄 Medium 🛄 Dark								
🗋 -SS	STAINLESS STEEL: 304 w/ #4 Finish								
	Optional Finish								
	□ 304 w/ #6 Dull Stain □ 304 w/ #8 Mirror								
🛄 -PB 🛄 -BZ	BRASS: Polished Finish BRONZE: Call for Options								

OPTIONAL FINISHES TO DOOR AND FRAME ABOVE:

-RED: Powder Coat

-CUSTOM COLORS (Call for Options)

CABINET MODIFICATIONS:

- -HF Horizontal Fold Cabinet
- -DP Duplex Cabinet
- -FP Flush Pull Handle
- -RIGHT Right Hand Hinge

If option not shown contact factory.

**NOTE: DOOR STYLES -A, -D, -DV, -F, & -J PROVIDED w/ LEVER HANDLE/CAM LATCH

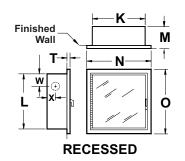
**NOTE: ALL GLASS DOOR STYLES PROVIDED WITH CLEAR TEMPERED SAFETY GLASS IN COMPLIANCE WITH ANSI Z97-1-1984

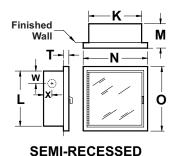


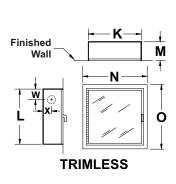


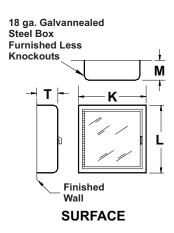
MODEL DIMENSIONS

Model No.	Wall Mounting	Max. Capacity		Inside Box Dimensions			Overall Frame		Wall Opening Required			Trim	Inlet Location		ADA
		Poly flex ft.	Super flex ft.	к	L	М	N	0	W I D T H	H E I G H T	D E P T H	т	w	x	F
1102	Recessed	75	50	24	30	8	27-3/4	33-3/4	25	31	8-1/2	5/8	4	4	Yes
1104	Recessed	100	75	24	36	8	27-3/4	39-3/4	25	37	8-1/2	5/8	4	4	Yes
1106	Recessed	100	100	24	40	8	27-3/4	43-3/4	25	41	8-1/2	5/8	4	4	Yes
1112	Trimless	75	50	24	30	8	27	33	25	31	9-1/4	-	4	4	Yes
1114	Trimless	100	75	24	36	8	27	39	25	37	9-1/4	-	4	4	Yes
1116	Trimless	100	100	24	40	8	27	43	25	41	9-1/4	-	4	4	Yes
1122	Semi-Recessed	75	50	24	30	8	27-1/2	33-1/2	25	31	6-1/2	2	4	4	Yes
1124	Semi-Recessed	100	75	24	36	8	27-1/2	39-1/2	25	37	6-1/2	2	4	4	Yes
1126	Semi-Recessed	100	100	24	40	8	27-1/2	43-1/2	25	41	6-1/2	2	4	4	Yes
1152	Surface	75	50	26	32	9-1/4	-	-	-	-	-	9-1/4	-	-	No
1154	Surface	100	75	26	38	9-1/4	-	-	-	-	-	9-1/4	-	-	No
1156	Surface	100	100	26	42	9-1/4	-	-	-	-	-	9-1/4	-	-	No
	ŀ	All Din	IENSIC	DNS	ARE	IN INC	HES UN	NLESS (OTHER	WISE I	NOTED)		-	











MARNING: Cancer and Reproductive Harm - www.P65Warnings.ca.gov