

# **SERIES 1400 FIRE HOSE CABINETS**

For Use with Class III 2 1/2" x 1 1/2" Hose Rack Assembly & Fire Extinguisher

FIRE HOSE CABINET fabricated of Galvannealed Steel, 20ga. recessed box (18 ga. surface mounted box) 20 ga. tubular steel door with 18ga. frame and a continuous steel hinge. Left hand hinge standard. All components are powder-coated with an electrostatically-applied, thermally-fused, recoatable white polyester finish. All glass door styles provided with clear tempered safety glass. Wall mounting and size of cabinet as selected by model number.



MODEL 1404-A (Shown)

## MODEL SELECTION

1402	Recessed
1404	Recessed
1406	Recessed
1412	Trimless
1414	Trimless
1416	Trimless
1432	Semi-Recessed
1434	Semi-Recessed
1436	Semi-Recessed
1452	Surface
1454	Surface
1456	Surface

## DOOR STYLES (Select One)

	1011220 (00:000 0::0)
	Full Glass, w/ Tempered Safety Glass Break-Glass, w/lock & Break Rite® Handle Duo-Panel w/ Tempered Safety Glass Duo-Vertical Panel w/ Tempered Safety Glass Duo-Vertical Panel w/ Lock, TSG & Break Rite® Handle
<b>□</b> -E	Tempered Safety Glass (25 sq. in.) w/ Break Rite® Handle
□ -F	Flush Solid Metal
🔲 -FS	Flush Solid Metal w/ lock
🔲 -J	Insert Panel
☐ (Spe	cify) Optional inserts for glass-style doors

☐ -5 Full Filmed Wire Glass ☐ -6 1/8" Clear Acrylic

Date: 07/10/24

PRODUCT OPTIONS									
DOOR AND FRAME MATERIAL:									
🔲 -AL	ALUMINUM: Clear Anodized Finish								
	Optional Duranodic Finish								
	🔲 Light 🔲 Medium 🔲 Dark								
🔲 -SS	STAINLESS STEEL: 304 w/ #4 Finish								
	Optional Finish								
	☐ 304 w/ #6 Dull Stain ☐ 304 w/ #8 Mirror								
🔲 -PB	BRASS: Polished Finish								
🔲 -BZ	BRONZE: Call for Options								
OPTIONAL	FINISHES TO DOOR AND FRAME ABOVE:								
-RED: Po									
-CUSTO	☐ -CUSTOM COLORS (Call for Options)								
CABINET I	MODIFICATIONS:								
🔲 -HF	Horizontal Fold Cabinet								
	Duplex Cabinet								
	Flush Pull Handle Right Hand Hinge								
<u>_</u> -NOIII	ragneriana riinge								
If option	If option not shown contact factory.								

\*\*NOTE: DOOR STYLES -A, -D, -DV, -F, & -J PROVIDED w/ LEVER HANDLE/CAM LATCH

\*\*NOTE: ALL GLASS DOOR STYLES PROVIDED WITH CLEAR TEMPERED SAFETY GLASS IN COMPLIANCE WITH ANSI Z97-1-1984

Call Potter Roemer - Fire Pro for current listings and approvals. Dimensions are subject to manufacturer's tolerance and may change without notice. Potter Roemer-Fire Pro assumes no responsibility for use of void or superceded data. © Copyright Potter Roemer- Fire Pro, Member of Morris Group International ™ Please visit potterroemer.com for most current specifications.















Headquarters: P.O. Box 3527 City of Industry, CA 91744 U.S.A. Los Angeles Area 800-366-3473 626-855-4890

Also in: New York (800) 526-4592 Chicago (800) 547-3473 Atlanta (800) 762-0542 Miami (833) 744-3473 Dallas (866) 644-3473

www.potterroemer.com

POTTER ROEMER

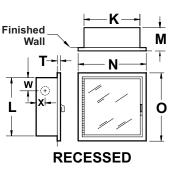


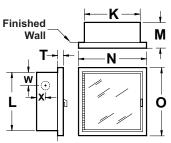
# **SERIES 1400 FIRE HOSE CABINETS**

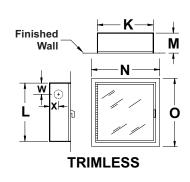
# **MODEL DIMENSIONS**

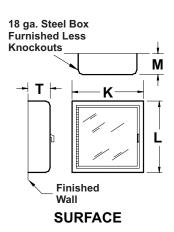
Model No.	Wall Mounting	Max. Capacity		Inside Box Dimensions			Overall Frame		Wall Opening Required			Trim	Inlet Location		ADA
		Poly flex ft.	Super flex ft.	к	L	M	N	0	W I D T H	H E I G H T	D E P T H	Т	w	x	Ė
1402	Recessed	75	50	30	30	8	33-3/4	33-3/4	31	31	8-1/2	5/8	4	4	Yes
1404	Recessed	100	75	30	36	8	33-3/4	39-3/4	31	37	8-1/2	5/8	4	4	Yes
1406	Recessed	100	100	30	40	8	33-3/4	43-3/4	31	41	8-1/2	5/8	4	4	Yes
1412	Trimless	75	50	30	30	8	33	33	31	31	9-1/4	-	4	4	Yes
1414	Trimless	100	75	30	36	8	33	39	31	37	9-1/4	-	4	4	Yes
1416	Trimless	100	100	30	40	8	33	43	31	41	9-1/4	-	4	4	Yes
1432	Semi-Recessed	75	50	30	30	8	33-1/2	33-1/2	31	31	5-3/4	2-3/4	4	2-3/4	Yes
1434	Semi-Recessed	100	75	30	36	8	33-1/2	39-1/2	31	37	5-3/4	2-3/4	4	2-3/4	Yes
1436	Semi-Recessed	100	100	30	40	8	33-1/2	43-1/2	31	41	5-3/4	2-3/4	4	2-3/4	Yes
1452	Surface	75	50	32	32	9-1/4	-	-	-	-	-	9-1/4	-	-	No
1454	Surface	100	75	32	38	9-1/4	-	-	-	-	-	9-1/4	-	-	No
1456	Surface	100	100	32	42	9-1/4	•	-	-	-	-	9-1/4	-	-	No

ALL DIMENSIONS ARE IN INCHES UNLESS OTHERWISE NOTED









POTTER ROEMER

#### **SEMI-RECESSED**

Call Potter Roemer - Fire Pro for current listings and approvals. Dimensions are subject to manufacturer's tolerance and may change without notice. Potter Roemer-Fire Pro assumes no responsibility for use of void or superceded data. © Copyright Potter Roemer- Fire Pro, Member of Morris Group International ™ Please visit potterroemer.com for most current specifications.





**NFPA** 









#### Headquarters: P.O. Box 3527 City of Industry, CA 91744 U.S.A. Los Angeles Area 800-366-3473 626-855-4890

Also in: New York (800) 526-4592 Chicago (800) 547-3473 Atlanta (800) 762-0542 Miami (833) 744-3473

Dallas (866) 644-3473

www.potterroemer.com